

# ANCHOR GLOBAL HIGH STREET EQUITY PORTFOLIO

### **PROFILE AND OBJECTIVE**

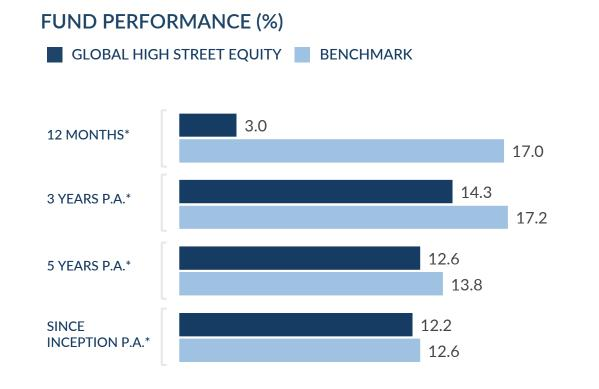
- Long-term capital growth.
- Active stock selection in global developed equity markets.
- A focus on quality companies with long-term growth potential.
- Can be managed as a segregated portfolio in or out of an global endowment.

### WHO SHOULD INVEST

Investors wanting global equity market exposure with maximum long-term capital appreciation.

# FUND INFORMATION Risk profile: Low Low-MoD MOD MOD-HIGH HIGH Inception Date July 2012 Benchmark MSCI World Minimum Investments \$150,000 Fees: Annual Management Fee 1,25% p.a. (ex. VAT)

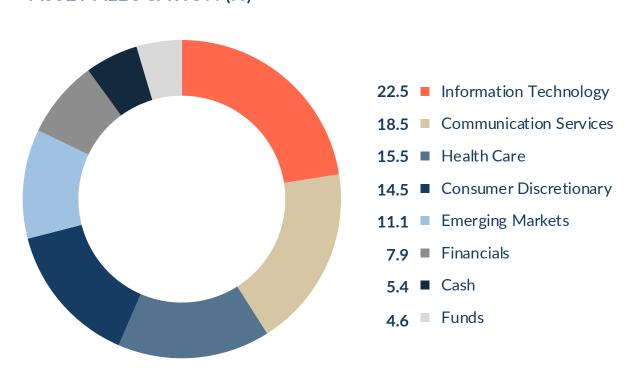
### **FUND INFORMATION AT 31 JANUARY 2022**



### TOP TEN HOLDINGS (%)

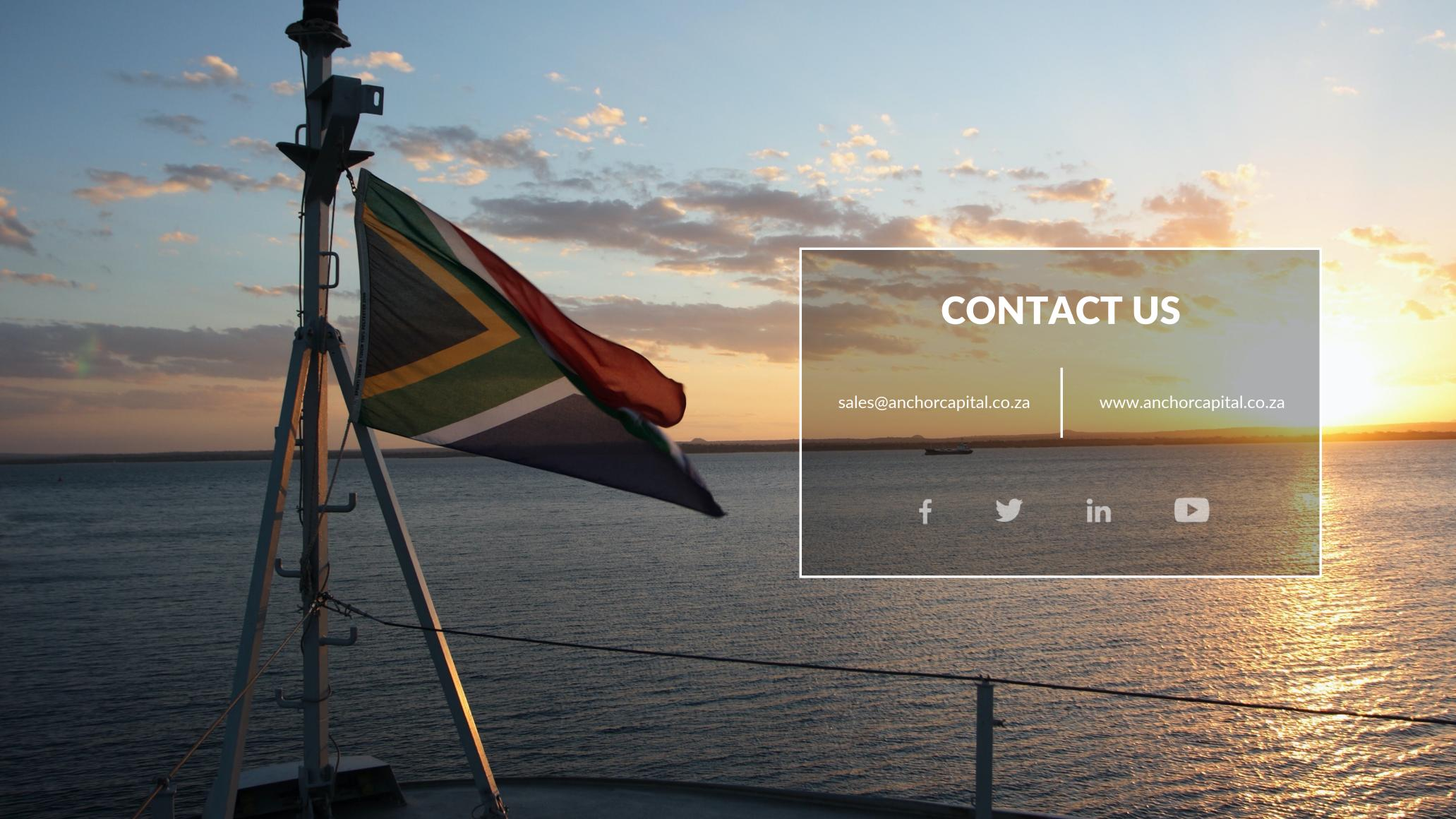
UBS Emerging Market Note	6.3
Microsoft	5.8
US Dollar	5.7
Amazon	5.5
Meta Platforms	5.1
Glaxosmithkline	4.9
Boston Scientific	4.8
Kraneshares CSI China	4.7
Sanlam Anchor Global Equity	4.6
Johnson & Johnson	4.3

### **ASSET ALLOCATION (%)**



Note: Past performance is not necessarily an indication of future performance. Returns provided are provisional and may be subject to change. Consult the Minimum Disclosure Document for full disclosure on fees, performance, etc. This is available at www.anchorcapital.co.za

<sup>\*</sup>Annualised return is the weighted average compound growth rate over the period measured.



## DISCLAIMER

This presentation and its contents are confidential, privileged and only for the information of the intended recipient. Anchor Capital (Pty) Ltd makes no representations or warranties in respect of this presentation or its content and will not be liable for any loss or damage of any nature arising from this report, the content thereof, your reliance thereon its unauthorised use or any electronic viruses associated therewith. This presentation is proprietary to Anchor Capital (Pty) Ltd and you may not copy or distribute the presentation without the prior written consent of the authors. Any forecasts or commentary in this document are not guaranteed to occur.

These portfolios can be structured in a segregated portfolio or housed in an offshore endowment. The fund may use gearing from time to time. The returns quoted on this model portfolio are indicative and calculated gross of all fees, brokerage and costs. Consequently, individual client portfolio returns may differ to the returns quoted due to this factor, timing, tax implications, client preferences, portfolio manager discretion and whether we receive cash or shares to seed investments and portfolio manager discretion around weightings of shares. Past performance is not necessarily an indication of future performance. The Portfolio Manager does not guarantee the capital or the return of a portfolio. The forecast or commentary are not guaranteed to occur. Although reasonable steps have been taken to ensure the validity and accuracy of the information in this factsheet Anchor Capital (Pty) Ltd does not accept any responsibility for any claim, damages, loss or expense, however it arises, out of or in connection with the information in this factsheet, whether by a client, investor or intermediary. Investors are encouraged to first obtain independent professional investment, legal and taxation advice before acting on any advice as given in this factsheet. Performance figures quoted are from Morningstar and Anchor, as at the date of this document.